

CRYOCHILLERS FOR PROCESS COOLING FROM -160°C TO +90°C

MIRAI X CRYO 10,20 PRODUCT DATASHEET

THE WIDEST TEMPERATURE RANGE

From -160°C to +90°C*

FAST COOL DOWN SPEED

From +20°C to -100°C in 30 seconds

BOOST MODE

Up to 7.5 kW additional capacity

MOTOR POWER

10 kW, 20 kW

- VARIOUS INDUSTRY APPLICATIONS
- ZERO GWP

With the air cycle technology

* The temperature range varies based on the type of HTF selected and will be confirmed during the ordering process.





BENEFITS



AIR AS REFRIGERANT 0 GWP, 0 ODP, and 0 TFA

Environmentally friendly Refrigerant free of charge



TEMPERATURE ACCURACY

± 0,5 °C under changing load ± 0,02 °C after reaching setpoint



ENERGY EFFICIENCY

High cycle efficiency Inverter driven motor



NO VIBRATION

Turbo-compressor design eliminates vibration



LOW OPERATING COSTS

Long equipment lifecycle Low maintenance



TEMPERATURE RANGE*

Any temperature from -160°C to +90°C



WARRANTY

Up to 4 years of warranty



ISO CERTIFICATION

ISO 9001:2020 certified



HTF EXPANSION TANK

Easy HTF (Heat transfer fluid) refill

OPTIONS



REMOTE MONITORING

Available remote monitoring or remote access systems



MACHINE WHEELS

For convenience transportation of machine in manufacture



VARIOUS HIGH-LEVEL COMMUNICATION PROTOCOLS



INDIVIDUAL HTF CONNECTION



INDIVIDUAL WATER CONNECTION



EXTENDED WARRANTY

Up to 3 years



EXTERNAL EXPANSION TANK

Installation of external expansion tank, up to 80 liters in capacity.





2024 MIRAI Intex®, Revision 2/2025

Introducing the MIRAI X CRYO, our latest innovation in cryochiller technology. This advanced refrigeration system is tailored to meet the diverse needs of industries ranging from semiconductor manufacturing to vacuum drying and pharma

The **MIRAI X CRYO** is available in two motor power configurations: **10 kW and 20 kW,** accommodating a variety of application requirements.

COMPLIANCE WITH EU ENVIROMENTAL REGULATIONS

The **MIRAI X CRYO** is fully compliant with EU and global environmental standards, including REACH, RoHS, and F-gas regulation. This compliance underscores our dedication to producing systems that not only meet but exceed the most stringent environmental requirements.

THE WIDEST TEMPERATURE RANGE*

MIRAI X CRYO has a temperature range from -160°C to +90°C with temperature accuracy **± 0.5** °C under changing load.

FAST COOL DOWN SPEED

From +20°C to -100°C in 30 sec.

BOOST MODE

applications.

The feature that allows MIRAI X CRYO to have up to 7.5 kW additional capacity for 5 minutes.

VARIOUS INDUSTRY APPLICATIONS

MIRAI Intex machines are suitable for a wide range of applications. **MIRAI X CRYO** was developed for industrial processes, vacuum coating and etching.

ZERO GWP

With the air cycle technology, **MIRAI X CRYO** is 100% eco-friendly.

BOOST CHARGING TIME

from 6 min

(during waiting or heating mode)

MACHINE AVAILABILITY TIME
AFTER SWITCHING ON

Standard - **25 min**With boost mode - **35 min**

*The temperature range varies according to the type of HTF used.

SETTINGS WINDOW



COOLING MODE

MX CRYO

-100.12

70.0

72.0

-103.41

-87.26

STANDBY WITH CHARGED BOOST



HEATING MODE



CONTROL PANEL

The control panel is a tool for setting the operating modes of the machine, there are 3 modes in total:

- Cooling mode
- Heating mode
- >> Standby mode

This control panel allows you to easily change settings without any additional intervention in the machine, simply by using the touch screen by sending command from highlevel control system.

Allows to use industrial protocols:

- >> ProfiNET
- >> EtherCAT
- >> EtherNET/IP
- >> Powerlink

*Another protocols by request.

INSTALLATION

PLUG & PLAY SOLUTION

The MIRAI X CRYO machine is the ideal solution for retrofitting in existing installation and is easy to implement in new projects due to its Plug & Play design, compatible with multiple industry standard connection types.

See the **MIRAI X CRYO** chiller in action across various industries, from vacuum coating and semiconductor manufacturing to industrial processes and storage.



0.0

0.0

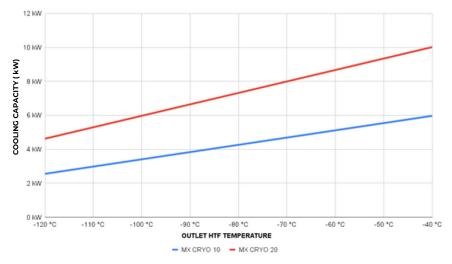
5.47



COOLING CAPACITY

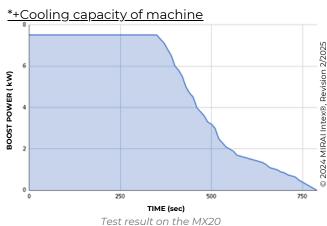
Cooling capacity of the **MIRAI X CRYO** over a temperature range of -40 °C to -120 °C.

At cooling water temperature +10 °C.



COLD POWER BOOST

At -80°C setpoint, the machine cools to -110°C and accumulates cold energy with boost and generated following power. The system can accumulate boost when operating in heating or standby mode.

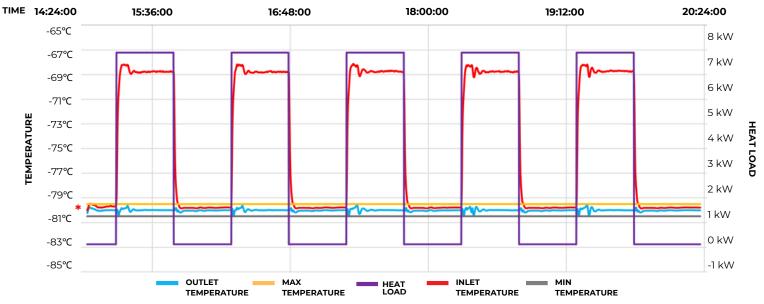


PERFOMANCE

This test focuses on temperature maintenance when the heat load on the machine is changing. Specifically in this case, the test was conducted at a change from 0 kW to 7 kW. The results showed that temperature **control under changing load is ± 0.5°**.

Above the graph is the time interval when the test started and ended, how long the loads were measured for.

The mark [*] -indicates the location where the temperature change was measured.



Test result on the MX20

FEATURES

PRESSURIZATION

Automatic working medium pressure control and adjustment

HMI

7" color touch screen display, parameter graphs, system control

COMPLIANCE

- >> Pressure equipment directive (PED) 2017/68/EU, Module A2 Certificate
- >> Electromagnetic compatibility directive (EMC) Directive 2014/30/EU Certificate
- >> Low voltage directive (LVD) 2014/35/EU Certificate
- >> Machinery directive (MD) 2006/42/EC
- >>> F-gas regulation
- >>> Reach, Rohs

BOOST MODE

Up to 7.5 kW additional capacity

SELF-DIAGNOSTICS

The **MIRAI X CRYO** machine is equipped with sensors that immediately send a signal of any potential malfunction

© 2024 MIRAI Intex®, Revision 11/2024



SPECIFICATIONS

Performance is nominal and individual units may vary. The efficiency of each refrigeration unit will depend on the specific operating conditions.

TECHNICAL DATA	MX CRYO 10	MX CRYO 20	
TEMPERATURE RANGE ^{*1}	From -160°C up	From -160°C up to +90°C	
RATED MOTOR POWER (kW)	10	20	
COMPRESSOR	Mirai Turbo-Compressor (water-cooled)		
REFRIGERANT	Natural Air (R729)		
COOLING CAPACITY (-80°C) (kW)*2	4,4	7,7	
TEMPERATURE ACCURACY UNDER CHANGING LOAD	±0.5°C		
HTF PARAMETERS	<u>'</u>		
HTF TANK VOLUME (I)	17		
HTF TANK LOAD (I)	10		
MIN PRESSURE (bar)	1		
MAX PRESSURE (bar)	10		
NOMINAL*2/MAX ALLOWED PROCESS PRESSURE DROP*3 (kPa)	20/50		
MIN HTF FLOW (kg/h)	465	810	
NOMINAL HTF FLOW (kg/h)	930	1620	
MAX HTF FLOW (kg/h)	1860		
MAX VOLUME HTF CIRCUIT MIRAI (I)	~32		
MAX VOLUME HTF CIRCUIT CLIENT PROCESS (I)	~25		
HTF CONNECTION	Any, upon customer specifications		
WATER COOLING			
WATER CONNECTION	DN 15		
NOMINAL PRESSURE DROP (bar)	1,2	1,2	
MAX ALLOWED PRESSURE ON WATER INLET (bar)	4	10	
COOLING WATER TEMPERATURE RANGE ON INLET	From +6°C to +30°C (other temperatures are possible on request)		
MIN COOLING WATER MASS FLOW (kg/h)	1200	2000	
NOMINAL COOLING WATER MASS FLOW (kg/h)	2000	2500	
MAX COOLING WATER MASS FLOW (kg/h)	4000		
WATER QUALITY	See specification*4		
GENERAL TECHNICAL SPECIFICATION			
SAFETY PROTECTION	High pressure protection, water supply cut-off protection, over current protection, high temperature protection, sensor failure protection, heater protection		
SOUND PRESSURE, AT A DISTANCE OF 1M FROM <u>CM (</u> dB)	Up to 75		
CONTROL SYSTEM	KEB system compatible with digital communication protocol ProfiNET, EtherCAT, EtherNET/IP, and Powerlink. Another protocols by request		
POWER REQUIRMENTS			
POWER SUPPLY	~3 PE+N/3PE, 400 V/440 \	//480 V, 50 Hz/60 Hz	
TOTAL CONSUMPTION/WITH BOOST MODE (kW)	20/27,7	28/36,2	
[

DIMENSIONS

HEATER POWER (kW)

PUMP POWER (kW)

DIMENSIONS (HxLxW) ±5 mm	1800 ^{*5} x1340x990	
WEIGHT (kg)	860	

13,5

12

2,2

MAX REFRIGERATION MODE CONSUMPTION (kW)

22

¹ THE TEMPERATURE RANGE VARIES BASED ON THE TYPE OF HTF SELECTED AND WILL BE CONFIRMED DURING THE ORDERING PROCESS.

^{*2} DATA ARE SPECIFIED FOR FRAGOLTERM X-T9-A OIL (INLET=-70°C / OUTLET=-80°C) AT COOLING WATER +10°C

^{*3} COOLING CAPACITY WILL BE REDUCES BY 600 W

^{*4} THE WATER SHOULD CONTAIN A CORROSION INHIBITOR THAT PROTECTS ALUMINUM ALLOYS AND COPPER IN THE CONCENTRATION RECOMMENDED

BY THE MANUFACTURER (FOR DETAILED INFORMATION CONTACT MIRAI INTEX.)

^{*5 1880} MM WITH OPTIONAL WHEELS

CM - COOLING MACHINE



DIMENSIONS

